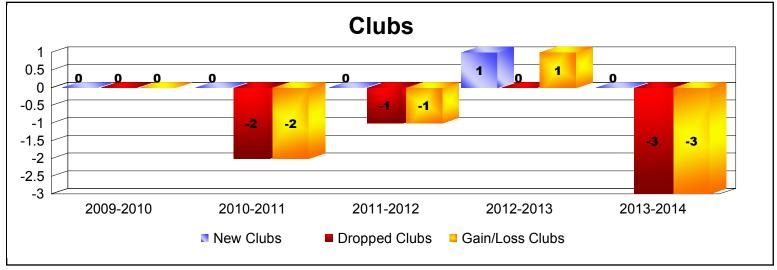
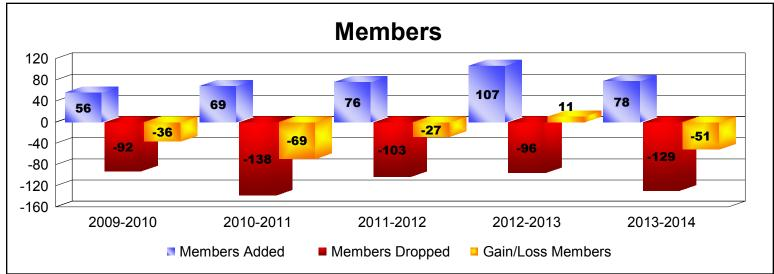
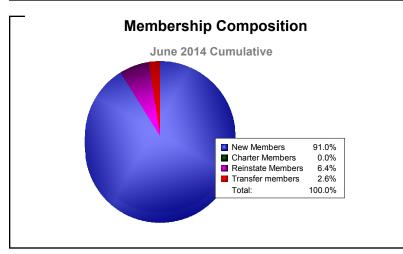
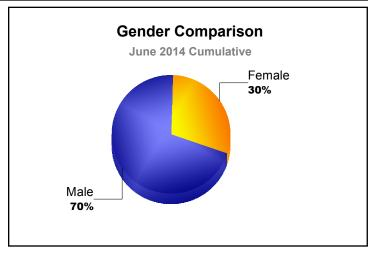
District 29 N As of June 2014 Cumulative

Year	New Clubs	Dropped Clubs	Gain/ Loss Clubs	New Members	Charter Members	Reinstate Members	Transfer Members	Total Member Added	Total Members Dropped	Gain/ Loss Members
2009-2010	0	0	0	48	3	4	1	56	-92	-36
2010-2011	0	-2	-2	64	0	2	3	69	-138	-69
2011-2012	0	-1	-1	71	0	4	1	76	-103	-27
2012-2013	1	0	1	84	20	2	1	107	-96	11
2013-2014	0	-3	-3	71	0	5	2	78	-129	-51
Average	0	-1	-1	68	5	3	2	77	-112	-34









MBR0065 Page 1 of 1 9/2/2014 12:32:17PM